


One Action FPC/FFC Connectors

# OneAction FH



# One Action, Simple and Easy

## Features of One Action FH™ that Realize Design Freedom and Automated Assembly

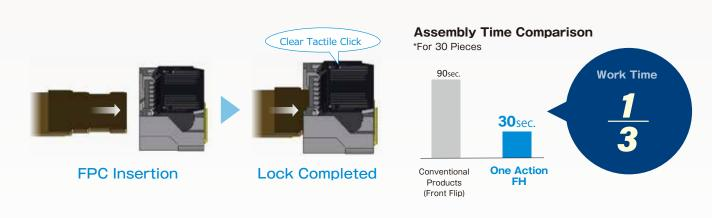
One Action FH can be connected by simply inserting the FPC/FFC, no actuator operation required. It is also effective for robot assembly, and by reducing the number of operations steps from three to one, the work time can be greatly reduced.

## Connection Just by Insertion Easy and Simple


Unlike the conventional connection process of opening the actuator, inserting the FPC/FFC and then closing the actuator. connection is completed by just inserting the FPC/FFC with One Action FH. There is no need to touch the actuator when

connecting, preventing actuator damage. Locking is completed at the same time as the FPC/FFC insertion so incomplete mating does not occur. The work time and number of operation steps are reduced to 1/3rd for a significant reduction in man-hours.

### Work Time



### Operation Steps

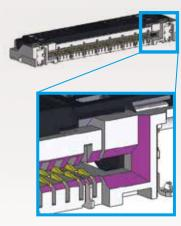


# Contributes to Automation Supports Robot Assembly

One Action FH features a large taper on the opening to allow smooth insertion. The unique spring design reduces the insertion force of the FPC/FFC and dramatically improves the

insertion performance, enabling easy operation for both humans and robots.





**Smooth insertion** with large tapered openings.

## **FPC Insertion Force Compared to Competitors**



The spring design does not interfere with FPC/FFC insertion and reduces insertion force.

# **Increased Design Flexibility**

**Easy Connection in Narrow Spaces** 

Convention products require actuator operation when inserting the FPC/FFC. Therefore, it is difficult to open and close the actuator if there is another component placed nearby.

With One Action FH, only insertion is required. As long as there is space for FPC/FFC insertion then connection can be achieved even in narrow spaces.

## FH12-SV



Cannot close the actuator well if there is a component nearby.

## **FH67**



No problems even with other parts nearby since only insertion is required.

# One Action FPC/FFC Connectors One Action FH

Series	FH63S Series	FH67 Series	FH62 Series	FH72 Series	FH82 Series
	INS PERIES	SSILIBS CONTACTOR OF THE PARTY	62 SERIE Pro	2 SERIESPO Reduction with the series of the	etion FM Property
Pitch	0.5mm		0.25mm	0.3mm	0.25mm
Height	2.8mm	5.2mm	1.1mm	0.9mm	0.65mm
FPC/FFC Thickness	0.3±0.05mm	0.33±0.03mm (0.3±0.05mm planned)	0.3±0.03mm	0.2±0.03mm	0.2±0.02mm
Supported Wiring	FPC/FFC/Shielded FFC		FPC		
Pos. Varieties	10, 20, 30, 40pos. (50, 60pos. planned)	10, 20, 30, 40pos. (50pos. planned)	13, 17, 21, 31, 35, 39, 41, 55, 61pos.	11, 15, 21, 31pos. (7, 9pos. planned)	14pos. (8, 12pos. planned)
Rated Current	0.5A		0.3A		0.2A
Rated Voltage	50V AC/DC		30V AC/DC		
Operating Temperature	-55 to +125°C (Includes the temperature rise by current flow.)		-55 to +85°C (Includes the temperature rise by current flow.)		
Insulation Resistance	500MΩ Min. (100V DC)		50MΩ Min. (100V DC)		
Withstanding Voltage	150V AC for 1 min.		90V AC for 1 min.		
Contact Resistance	100mΩ Max. (Includes FPC/FFC conductor resistance.)	$\begin{tabular}{ll} [FPC] Initial: $60m\Omega$ Max. \\ Post Test: $80m\Omega$ Max. \\ [FFC] Initial: $80m\Omega$ Max. \\ Post Test: $100m\Omega$ Max. \\ (Includes FPC/FFC \\ conductor resistance.) \\ \end{tabular}$	$100 m\Omega$ Max. (Includes FPC conductor resistance.)		150mΩ Max. (Includes FPC conductor resistance.)



\*In cases where the application will demand a high level of reliability, such as automotive, please contact a company representative for further information.







